### Coat of Arms



#### **Classroom Expectations**

- Behavior Intervention Steps
- Cell phone policy
- Hall passes
- Gum/ Food




#### History of Coat of Arms

- Originally used throughout Medieval Europe during wars to represent members of different kingdoms, show different ranks, and easily identify the dead.
- Today they are used to identify different families or heritage lines, and personal identity.




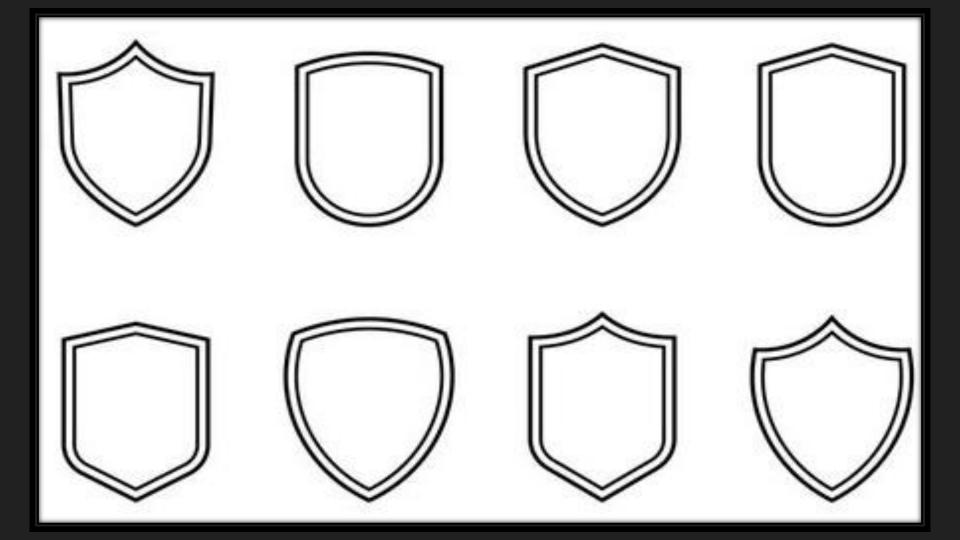
 Fold golden foil sheet onto wooden block


• Place on corner of your desk



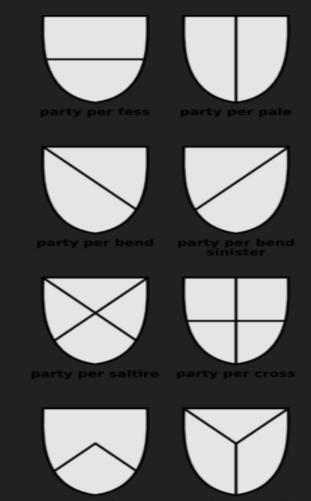
• Design your Coat of Arms • Choose a shape • Use examples to add designs





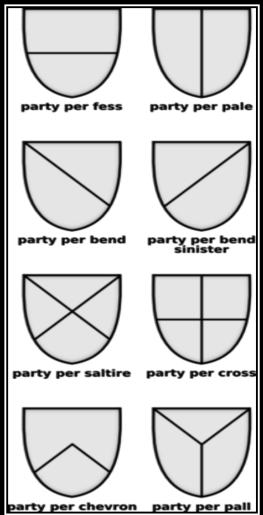


Divide your
 design into two,
 three, or four
 sections.

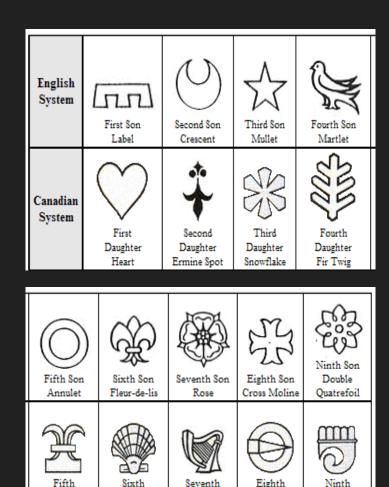


party per chevron party per pall





• Draw the symbol for your order of birth in one of the sections.



Daughter

Harp

Daughter

Buckle

Daughter

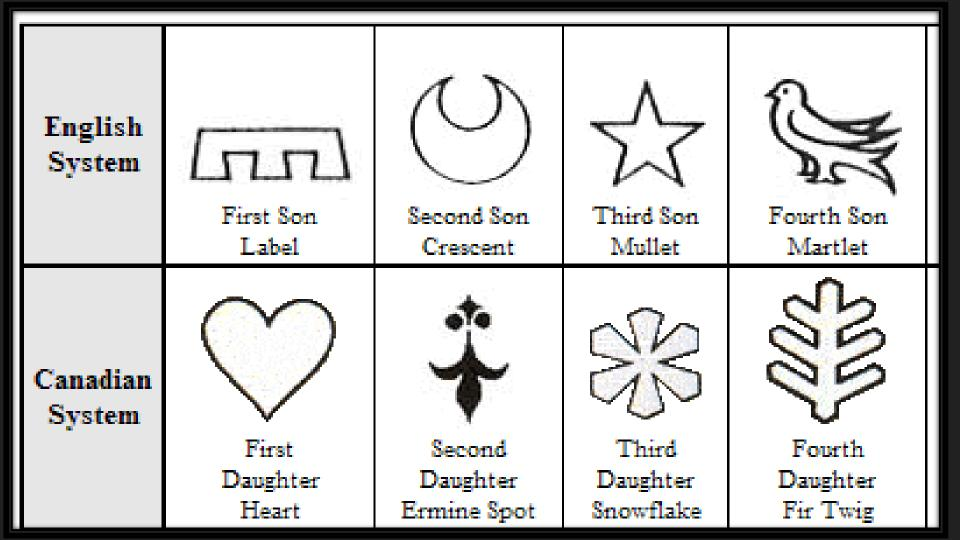
Clarichord


Daughter

Chess Rook

Daughter

Escallop





Draw symbols

 (common charges)
 that represent you in
 the different
 sections.

1400 million	and the second	-	-	-	Press Alternation	1000 C	and the second
14	*	32	-	° <b>X</b>	6 Jul	7	1
-	13	- 5'	575	V.	A.	-	
COURAGE	VALOUR	DUTIFUL	BRAVE	DEFENDER	SKILLFUL	COURAGE	HARMONY
9	10	11	12	13	14	15	16
	1	775	23	13	Y	3	75
UNIQUE	UNIQUE	COURAGE	DEFENDER	BRAVE	THRIFTY	HARMONY	LOYAL
17	18	19	20	21	22	23	24
	1	7		2	50	PA.	
FAITHFUL	LONGEVITY	LONGEVITY	PROUD	OPTIMIST	PROUD	WISE	WISE
25	26	27	28	29	30	31	32
Ŧ	-	1	2	29	-NC	-	6
DETERMINED	PEACEFUL	UNIQUE	WISDOM	WISDOM	PEACE	AFFECTION	COMMUNITY
33	34	35	36	37	38	39	40
wher	11911	CLUS .	X	37	V.	÷.	10
-	0000	~			**	<b>U</b>	.Tr.
A1 A	42.	43	MEALIN	45	AG	AZ	48
	ž	5 2	-10	-	49.4	ste	Nr.
X	**	JUG		45	107	ALE	A.
2010/10111	THOTH	PERMIT	POLACA11 X	THUR C	201	PRECUDIN	STRUCTURE
49	50	51	52	53 WORLDLY	54	55	56
C	深	*			*	•	
570	58	59	60	61	62	63	64
9	•	W				Ω	-
MUSICAL	HARMONY	BEAUTY	FREEDOM	LEARNING	POWER	LUCKY	HOPE
65	66	67	68	69	70	71	72
65 W	66 X	(.9	æ	69 			
PLENTIFUL	COURAGE	BALANCE	PEACE	ARIES	TAURUS	GEMINI	CANCER
73	74	75	76	77	78	79	80
200	13	75	76	the	1	79	5
LEO	VIRGO	LIBRA	SCORPIO	SAGITTARIUS	CAPRICORN	AQUARIUS	PISCES





¢	$\bigcirc$	×		Ste	Ţ
Acorn	Annulet	Arrows	Barrel	Bear	Bell
e O	and the second			En E	Z
Belt	Boar	Book	Buckle	Castle	Cat
		N. S.		Q	
Chain	Clarion	Cock	Cockatrice	Crescent	Cross bowen
လိုင်ာ	elles Les	252	R	影	S.
Cross buttony	Cross flory	Crown	Cup	Deer	Dragon
Dragon (wyvern)	A Lagle	Escallop	Escarbuncle	Feather	Fleur-de-Lis
		A.	×P		2
Fret	Fret couped	Goat	Griffin	Harp	Hippogriff

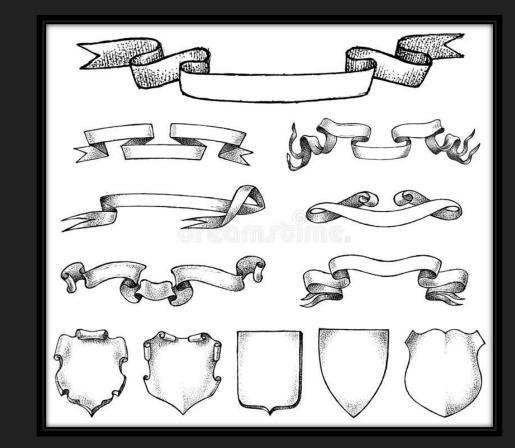
Horn	Horse	E Go Key	Kraken	Lion passant	Lion rampant
Moon	Moon in its plenitude	Pegasus	Portcullis	Roc	Rose
Sea Horse	Sea Lion	Ship	Sinurgh	Spoon	Star of David
sun sun	Swan Swan	Sword	Sword (scimitar)	<b>A</b> Thimble	Thistle
Tongs	Tower	Tree L	See of the second	) Triquela	S
Tyger	Unicorn	Val	Whale	Wheel	Windmill

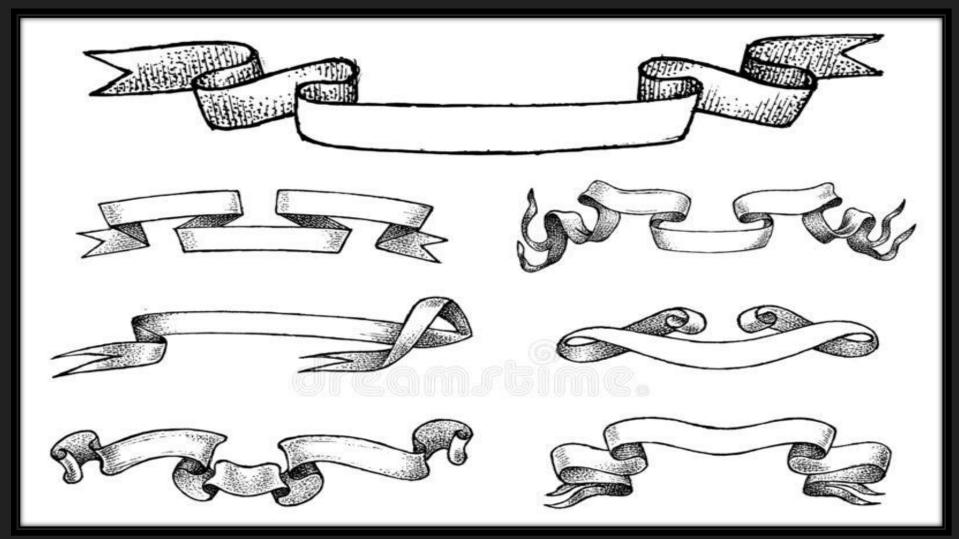
English System	First Son Label	Second Son Crescent	Third Son Mullet	Fourth Son Martlet	Fifth Son Annulet	Sixth Son Fleur-de-lis	Seventh Son Rose	Eighth Son Cross Moline	Ninth Son Double Quatrefoil
Canadian System	First Daughter Heart	Second Daughter Ermine Spot	Third Daughter Snowflake	Fourth Daughter Fir Twig	Fifth Daughter Chess Rook	Sixth Daughter Escallop	Seventh Daughter Harp	Eighth Daughter Buckle	Ninth Daughter Clarichord
Scottish System	Illegitimacy Compony Bordure Azure and Argent	Second Branch Or (or Chequy) Bordure	Third Branch Argent (or Chequy) Bordure	Fourth Branch Gules Bordure	Fifth Branch Azure Bordure	Sixth Branch Sable Bordure	Seventh Branch Vert Bordure	Eighth Branch Purpure Bordure	Ninth Branch Tenné Bordure






# Add borders and details to your Coat of Arms








• Cut out and tape your paper square to the middle of your metal square



- Trace over your Coat of Arms with a pencil
- Press hard to create indentation



Remove paper

 and trace over
 indentation with
 black marker



## Add details and color



# Examples:







